COVID-19

(coronavirus disease 2019)

Board of Supervisors Update

February 15, 2022





COVID-19 Updates

https://www.icphd.org/health-information-and-resources/healthy-facts/covid-19/covid-19-data/https://covid19.ca.gov/state-dashboard/

- 50,777 cases & 859 of deaths
- 975 new cases from 2/2/22 2/8/22
- 1,351 variants of concern (177 Omicron, 1,174 Delta)
- 90.1 case rate*/100K & 29.0% positivity rate*
- 17 active COVID-19 outbreaks, 9 pending confirmation
- 182 total hospitalized patients (non-COVID & COVID), morning of 2/14/22 62 COVID-19 positive patients, including 18 in an intensive care unit (ICU)
 - of 5 ICU beds available
- 89.1% fully vaccinated (individuals 5 and older)

COVID-19 Updates

https://covid19.ca.gov/state-dashboard/

Confirmed cases in Imperial County

Episode date 💙

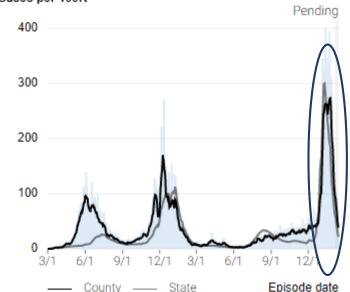


53,658 total confirmed cases

354 new cases (0.7% increase)

91.2 cases per 100K (7-day average)

Cases per 100K

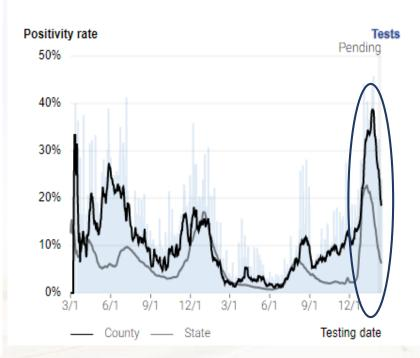


Positivity rate in Imperial County



18.4% test positivity (7-day rate)

7.8% decrease from 7-days prior

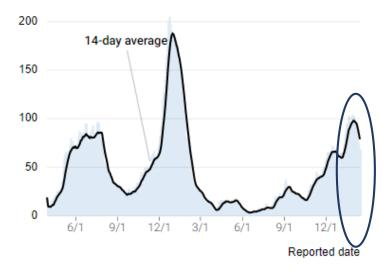


COVID-19 hospitalized patients in Imperial County



66 COVID-19 hospitalized patients

2 fewer patients hospitalized from prior day total (2.9% decrease)



COVID-19 hospitalized patients and ICU source data ☑

[•]Cases **include** people in state and federal prisons, US Immigration and Customs Enforcement facilities, US Marshal detention facilities, and Department of State Hospitals facilities. A negative number of reported deaths means that deaths previously attributed to COVID-19 were determined to not be associated with COVID-19.

Thank you